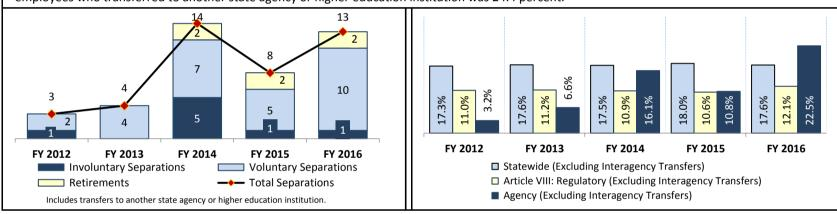
450 - Department of Savings and Mortgage Lending

Workforce Summary Document prepared by the State Auditor's Office. Based on information self-reported by the agency, the following items are worth noting.

number of FTFs.

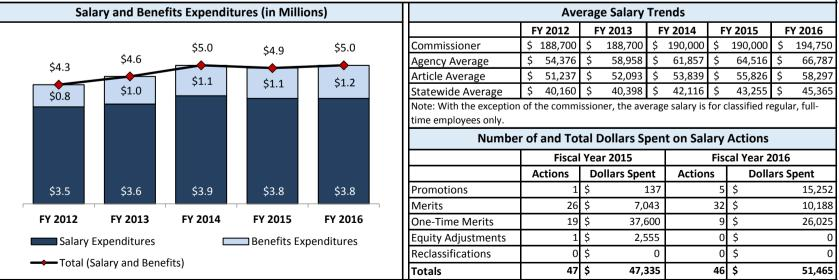
Full-Time Equivalent (FTE) Employees This agency is a self-directed, semi-independent agency, and as such it has no FTE limitation in the General Appropriations Act. The FTEs listed are paid from non-appropriated funds. Compared to fiscal year 2012, the agency has seen a decrease of 10.2 FTEs (16.6 percent) in the total 61.6 60.2 59.6 54.8 51.4 FY 2012 FY 2013 FY 2014 FY 2015 FY 2016 Source: State Auditor's Office Full-time Equivalent State Employee System. Employee Turnover^a Excluding interagency transfers, the turnover rate within the agency (22.5 percent) was higher than the statewide turnover rate (17.6 percent) and higher than the turnover rate of Article VIII agencies (12.1 percent) during fiscal year 2016. The fiscal year 2016 agency turnover rate including employees who transferred to another state agency or higher education institution was 24.4 percent.



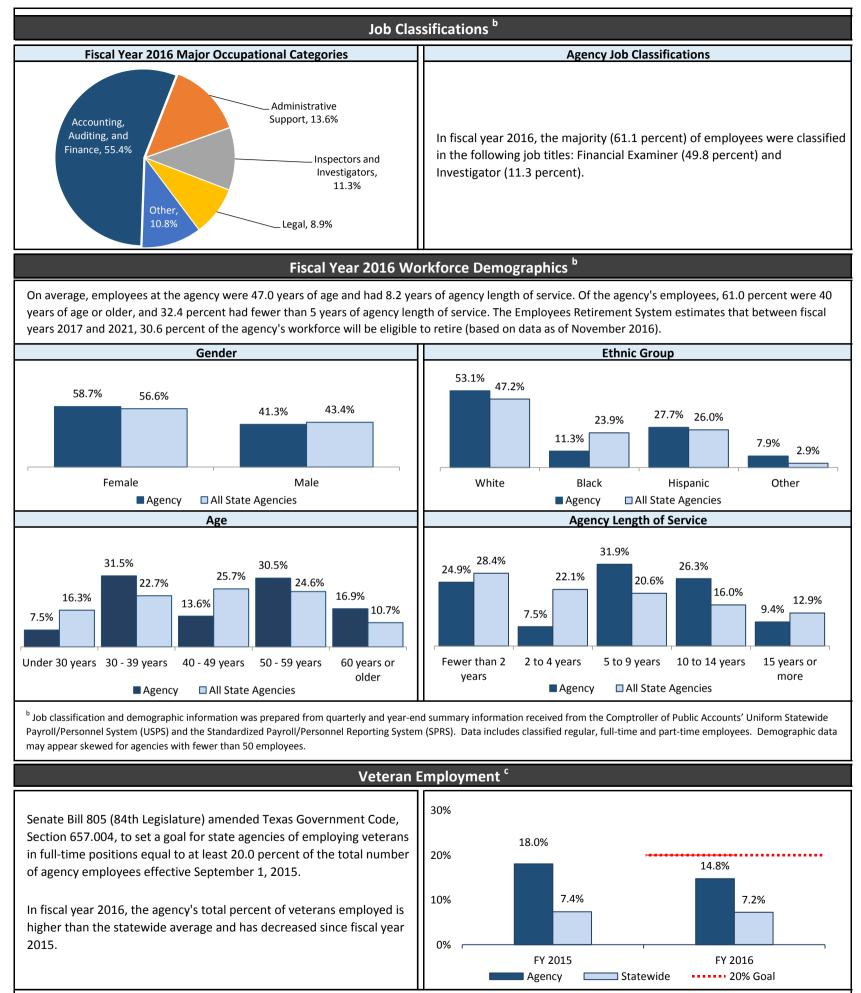
Compensation Information

а

The average agency salary in fiscal year 2016 of \$66,787 represented an increase of 22.8 percent compared to the average agency salary in fiscal year 2012. In fiscal year 2016, 69.5 percent of employees were paid below the midpoint of the salary range in which they were assigned; and total agency expenditures for salary and benefits were higher compared to fiscal year 2012.



^a Turnover, salary trends, and salary action information was prepared from quarterly and year-end summary information received from the Comptroller of Public Accounts' Uniform Statewide Payroll/Personnel System (USPS) and the Standardized Payroll/Personnel Reporting System (SPRS). Unless otherwise indicated, these data are reported for classified regular, fulltime and part-time employees. Salary and benefit information was taken from the Uniform Statewide Accounting System of Texas.



^c Information on veteran employment was obtained from the Comptroller of Public Accounts. Statewide totals include state agencies and higher education institutions. Source: State Auditor's Office