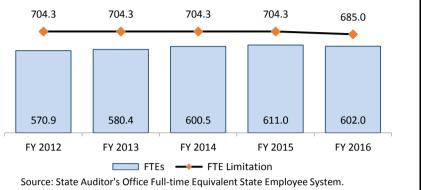
551 - Department of Agriculture

Workforce Summary Document prepared by the State Auditor's Office. Based on information **self-reported** by the agency, the following items are worth noting.

Full-Time Equivalent (FTE) Employees

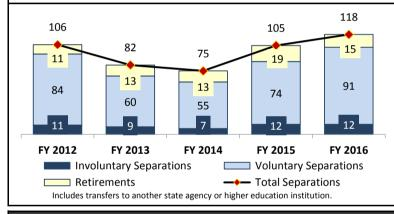
The agency's full-time equivalent (FTE) employee limitation decreased by 2.7 percent to 685.0 FTEs in fiscal year 2016 compared to fiscal year 2015. Compared to fiscal year 2012, the agency saw an increase of 31.1 (5.4 percent) in the total number of FTEs. In fiscal years 2015 and 2016, the agency employed 4.3 and 20.8 federally funded FTEs, respectively. Those FTEs do not count against the FTE limitation.

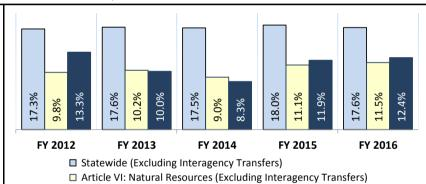
FTEs Below/Above FTE Limitation					
	FY 2012	FY 2013	FY 2014	FY 2015	FY 2016
FTE Limitation	704.3	704.3	704.3	704.3	685.0
Number Below or Above Limitation	-133.4	-123.9	-103.8	-93.3	-83.0
Percent Above or Below Limitation	-18.9%	-17.6%	-14.7%	-13.2%	-12.1%



Employee Turnover^a

Excluding interagency transfers, the turnover rate within the agency (12.4 percent) was lower than the statewide turnover rate (17.6 percent) and higher than the turnover rate of Article VI agencies (11.5 percent) during fiscal year 2016. The fiscal year 2016 agency turnover rate including employees who transferred to another state agency or higher education institution was 18.5 percent.

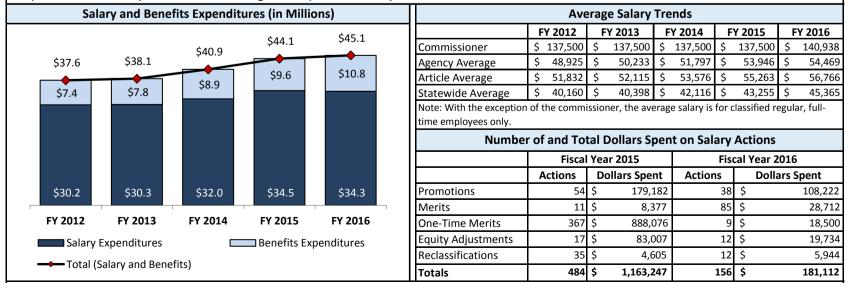




Agency (Excluding Interagency Transfers)

Compensation Information^a

The average agency salary in fiscal year 2016 of \$54,469 represented an increase of 11.3 percent compared to the average agency salary in fiscal year 2012. In fiscal year 2016, 74.7 percent of employees were paid below the midpoint of the salary range in which they were assigned; and total agency expenditures for salary and benefits were higher compared to fiscal year 2012.



^a Turnover, salary trends, and salary action information was prepared from quarterly and year-end summary information received from the Comptroller of Public Accounts' Uniform Statewide Payroll/Personnel System (USPS) and the Standardized Payroll/Personnel Reporting System (SPRS). Unless otherwise indicated, these data are reported for classified regular, fulltime and part-time employees. Salary and benefit information was taken from the Uniform Statewide Accounting System of Texas.

